Carbon Footprints and HMA Sustainability

Dr. J. Richard Willis National Center for Asphalt Technology/Auburn University Illinois Asphalt Pavement Association Meeting



Overview

- Myths or Fact?
- Carbon footprint basics
- Carbon footprint of an HMA pavement
- Comparison of pavement types
- Summary



Myth or Fact?



Myth or Fact

- "Concrete pavements inherently have the lowest overall energy footprint. The primary factors are . . . That [concrete] is not a byproduct of petroleum refining and thus has a much lower embodied . . . energy . . .
- Construction of hot-mix asphalt roadways consumes more than five times as much diesel fuel as the construction of comparable concrete roadways."



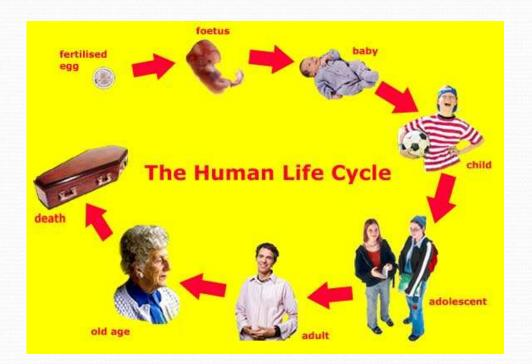
Just the Facts

- "energy footprint" ≠ "carbon footprint"
 - Fuel consumption vs. greenhouse gas (GHG) emissions
- HMA pavement production energy may be higher
 - Process dependant
- "embodied energy" vs. "sequestered energy"
 - Permanently removed or reusable?



Just the Facts

- Cement/concrete: high CO2 emissions
 - Energy <u>and</u> process
- Total life cycle carbon footprint is key
 - Cradle to grave





Carbon Footprint Basics



What is a Carbon Footprint?

- "The total amount of greenhouse gas emissions caused directly and indirectly by a . . . a product [or material]."
- Carbon dioxide equivalents (CO2e)





Example

- Assumptions
- 10 hour job
- 12.5 miles from plant
- 1,000 gallons of fuel



Calculations

- HMA Production: 40 tons of CO2e
- HMA Transport: 11 tons of CO2e
- HMA Placement: 3 tons of CO2e
- Total: 54 tons of CO2e
- Does not include raw material extraction or maintenance



Carbon Footprint Components

- Raw material extraction and processing
 - Asphalt binder
 - Aggregate
- Pavement manufacturing
- Pavement placement/transportation
- Pavement maintenance





Carbon Footprints

- Numerous studies have looked at different components
 - Generally, values are embedded as life cycle analysis inputs
- Why should I calculate a pavement's carbon footprint?
 - Mass of materials; potential GHG emissions
 - Municipalities "going green"



Carbon Footprint of an HMA Pavement



Where does all the CO2e come from?



Building for Environmental and Economic Sustainability (BEES)

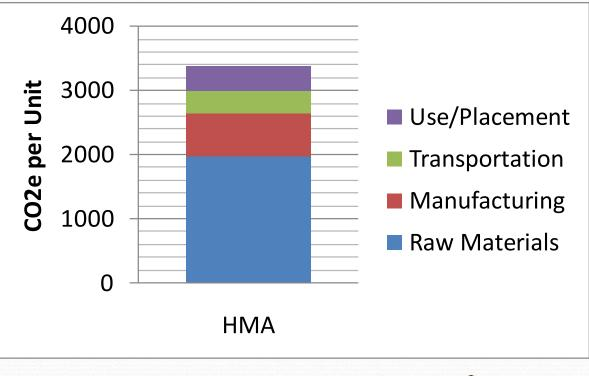
- Typical parking lot
- 50-year life span
- "unit" = 1 sq. ft
- 7 inch aggregate bed
- 3 inch initial asphalt pavement
 - 3 x 1.5 inch "mill and fill" maintenance
 - 15% RAP





CO2e per Unit

- Raw materials: 1975
- Manufacturing: 680
- Transportation: 347
- Use/Placement: 373
- Total: 3,375
- ≈ 60% from raw materials





Raw Materials

- Fractional distillation
- Production of SBS or other modifiers for binder
- Aggregate Processing
 - Extraction, Processing
- Can we reduce this value?





Reducing the CO2e of HMA



RAP



- Reduce carbon output during raw material production/processing
- Robinette and Epps, 2010
- 15% RAP 6.5% reduction
- 25% RAP 10-11% reduction
- 40% RAP 16-18% reduction



Recycled Asphalt Shingles

- 10,000 tons of ground shingles replaces:
 - 468,000 gallons of asphalt
 - 8,000 tons of aggregate
- Using 5% RAS in HMA reduces carbon emissions by approximately 7.0%
 - Post-industrial
 - Assume RAS 23% binder



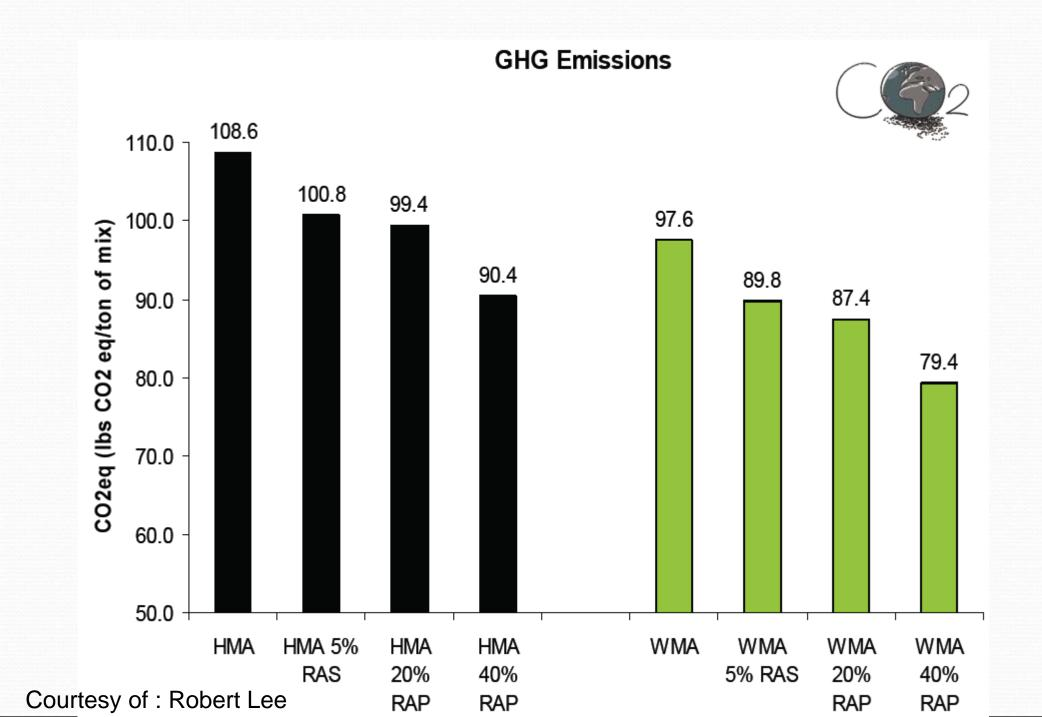


Warm Mix Asphalt

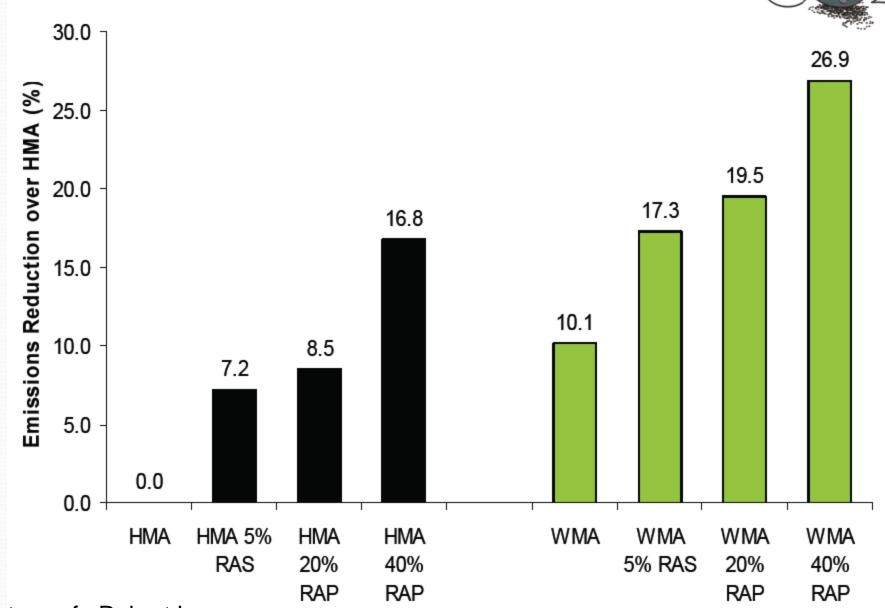
HMA: 109 lbs of CO_2 eq per ton of mix WMA: 97.6 lbs of CO_2 eq per ton of mix







GHG Emissions Reductions



Courtesy of : Robert Lee

Combined Technologies

- WMA with 15% RAP and 5% RAS
 - 83 lbs of carbon emissions per ton of mix as compared to 109 for typical HMA
 - 23% reduction in emissions



Comparing Pavement Types



Research Completed

- BEES analysis by Brian Prowell (HMAT, 2008)
- Colas Group (Chappat and Bilal, 2003)
- Athena Institute (2006)

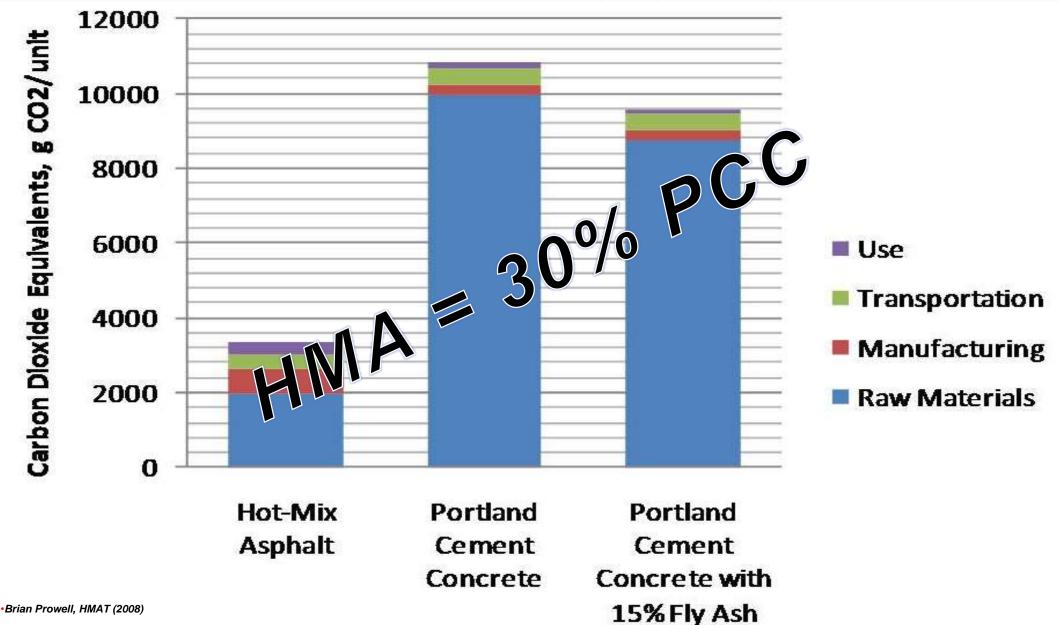


Be Careful . . .

- There is a lot of literature comparing GHG emissions by pavement type
- Must understand assumptions of each study
 - What processes are included in software?
 - Feedstock energy?



Parking Lot Analysis

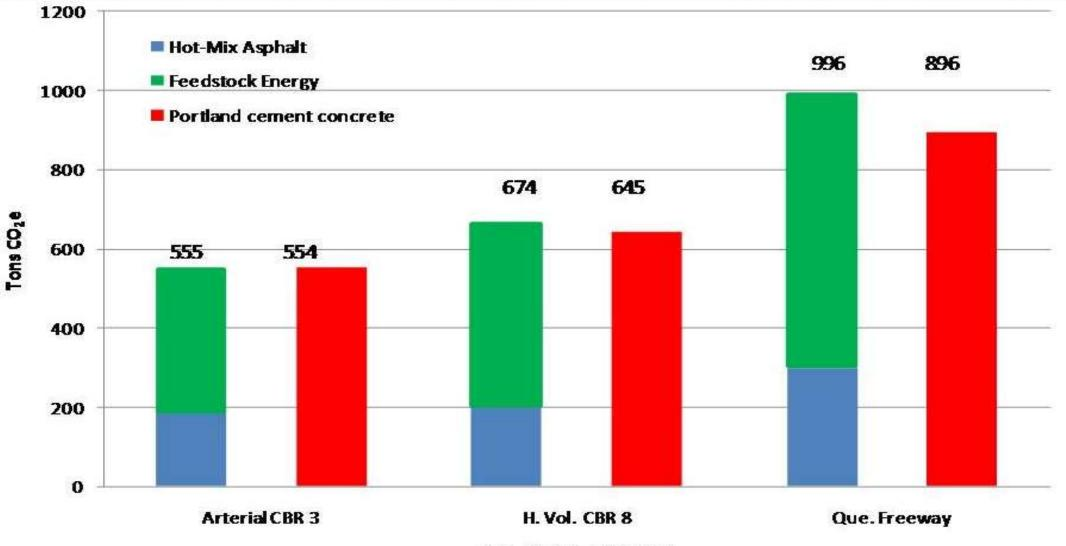


Athena Institute

- 2006 study sponsored by the cement association of Canada
- Comparison of embodied energy
 - The caloric potential of unburned asphalt cement
 - Not process related energy
 - Embodied energy is not released
 - Timber



Athena Institute



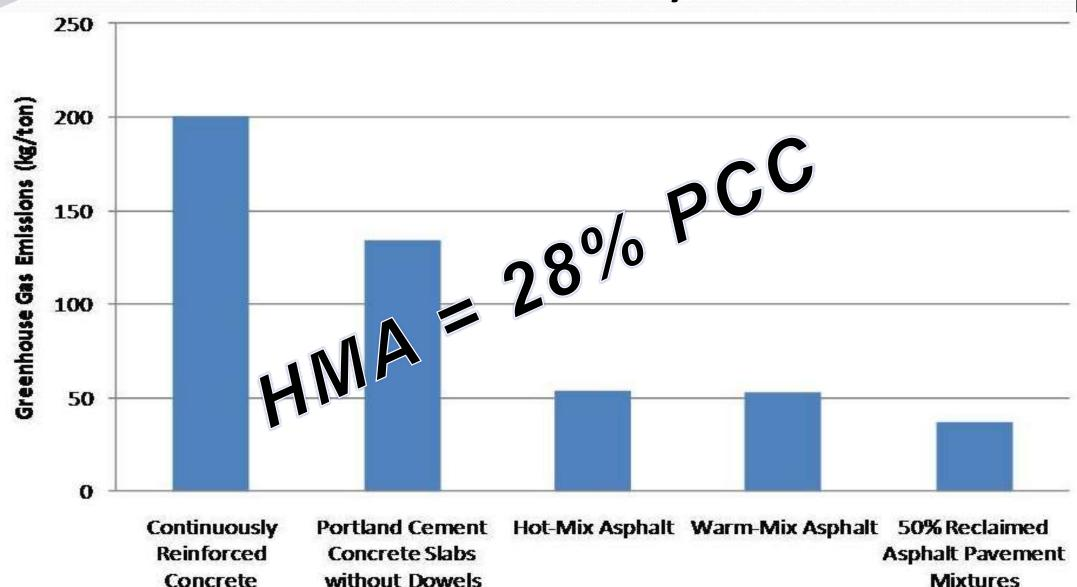
CO₂e/GWP at 0% RAP

Colas Group

- 2003 Publication (Chappat and Bilal)
 - Asphalt Concrete
 - High Modulus Asphalt Concrete
 - Warm-mix Asphalt
 - Asphalt Emulsion Mixtures
 - Hot-Recycled Asphalt Mixtures
 - RAP Mixtures
 - Concrete Cement Pavements
- Energy consumption and greenhouse gas emissions



Colas Study



Product

Summary

Carbon footprints are the total amount of GHG emitted

- Not embodied
- Raw material acquisition is largest contributor to GHG emissions in asphalt pavements
- Can further reduce HMA CO2e
 - RAP
 - RAS
 - WMA

Asphalt pavements have lower CO2e that PCC



Questions?

willi59@auburn.edu

