



FHWA-IDOT Paver Segregation Process Review IAPA Convention 2021



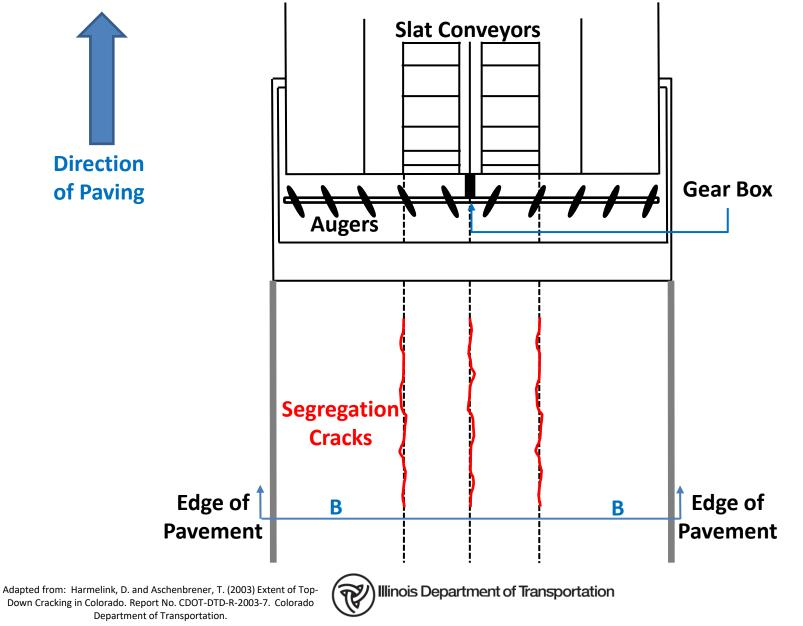




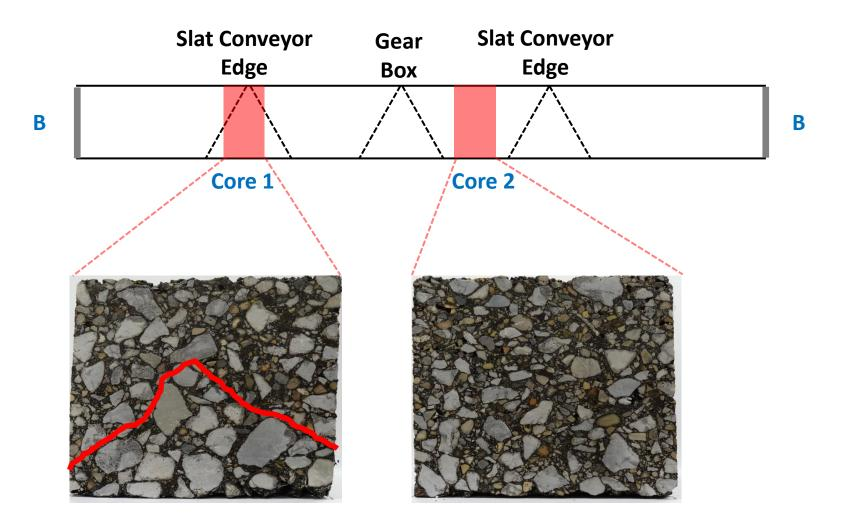
What is Longitudinal Paver Segregation?



Longitudinal Paver Segregation Schematic



Paver Segregation Schematic – Section B-B





Paver Segregation History *Illinois, Colorado, and Canada*



Illinois



Trepanier, J. (2018) *History of Paver Induced Longitudinal Cracking in Illinois.* Presented at the Illinois Department of Transportation Spring 2018 Hot-Mix Asphalt Technical Working Group Meeting, Springfield, IL.



Colorado





Canada



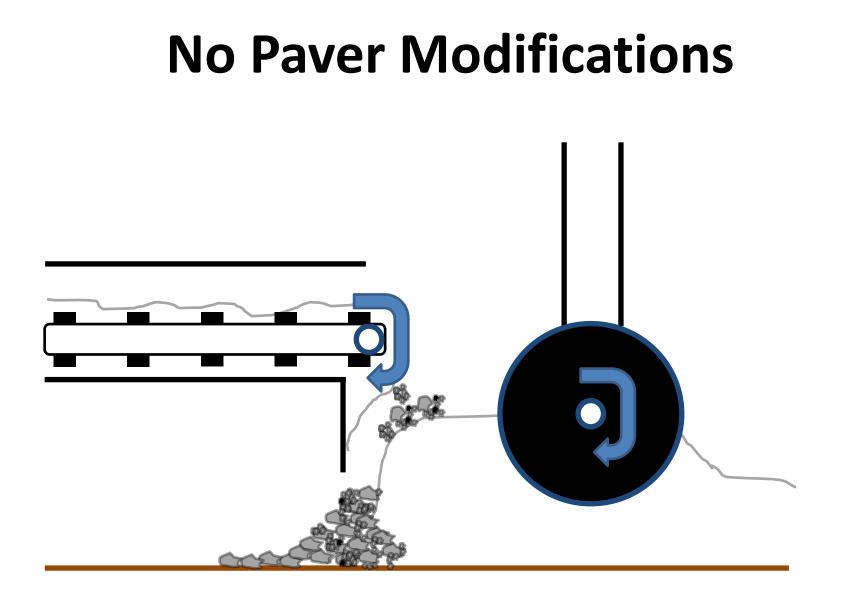


Early 2000's Paver Modifications

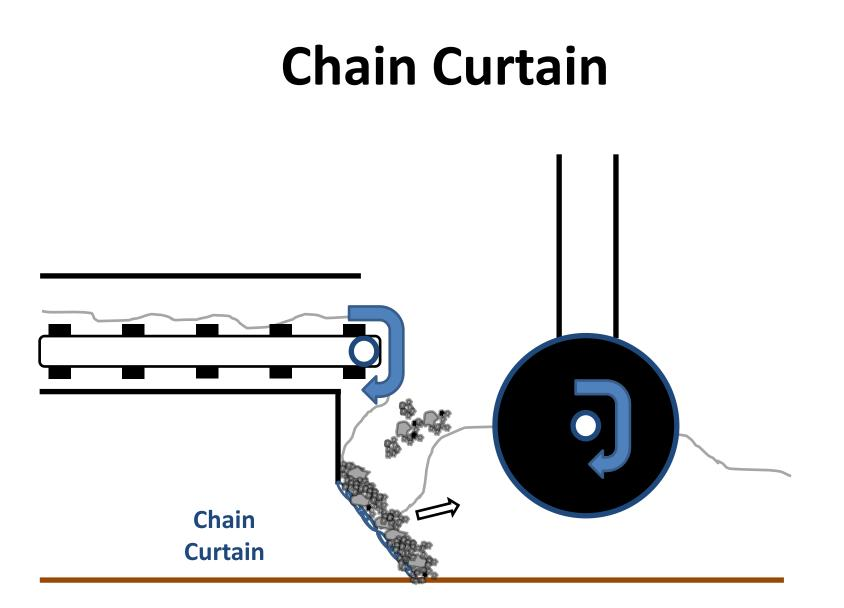
- Paver Segregation Kit Installation
- Paver Manufacturer Check Sheets
- Modified Standard Specifications (Art. 1102.03)
 - Contractor submit cert. kit installed & operational
 - Contractor/RE perform paver inspection prior to paving using manuf. checklist
 - Completed checklist provided to RE

Trepanier, J. (2018) *History of Paver Induced Longitudinal Cracking in Illinois*. Presented at the Illinois Department of Transportation Spring 2018 Hot-Mix Asphalt Technical Working Group Meeting, Springfield, IL.













Chain Curtain Example





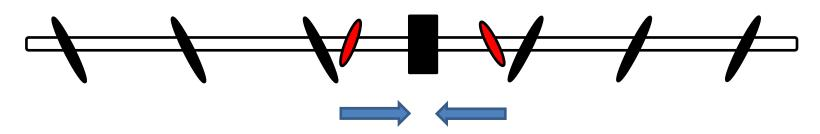
Chain Curtain Example



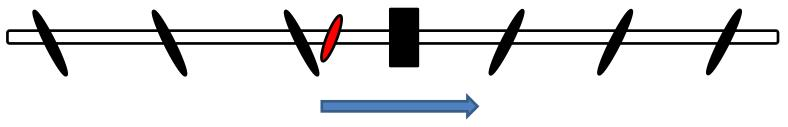


Reverse Augers

Pushing Material Under Gear Box

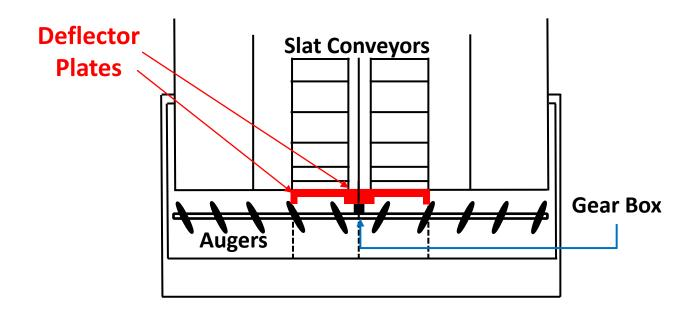


Sweeping Material Under Gear Box



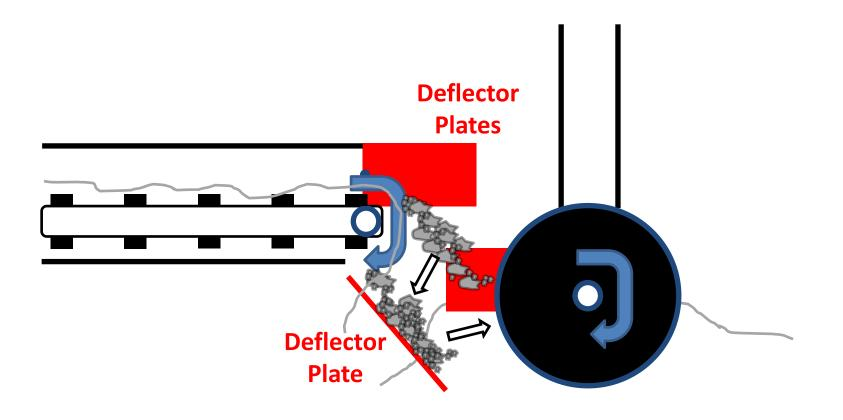


Deflector Plates – Top View



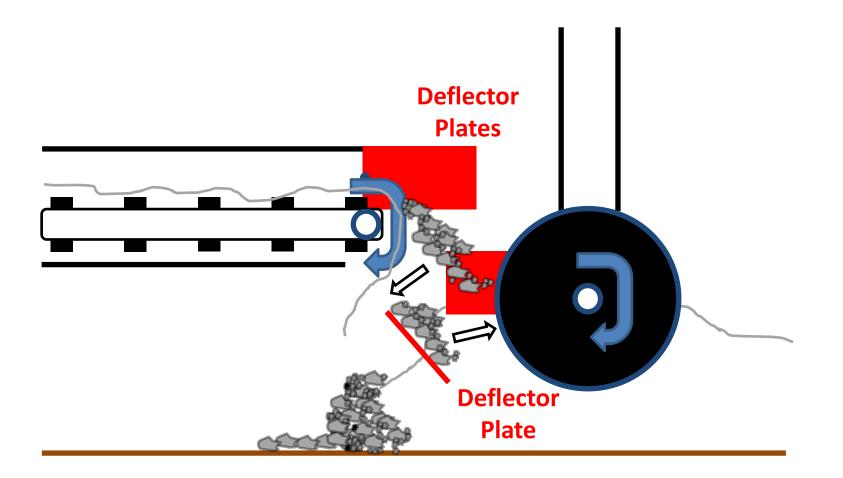


Deflector Plates – Side View






Deflector Plates – Side View





Deflector Plate Example





Paver Segregation Recurrence in Illinois




Paver Segregation Example US-51





Paver Segregation Example *IL 29*





FHWA-IDOT Paver Segregation Process Review



Process Review Members

- Dennis Bachman (FHWA)
- Craig Cassem (FHWA)
- Kevin Burke III (IAPA)
- Ryan Sheley (IDOT)
- Jim Trepanier (IDOT)
- Tom Zehr (IDOT)
- Brian Hill (IDOT)



Process Review

- What is it?
 - Evaluation of processes comprising an element of a program
- What are the goals?
 - Evaluate Level of Compliance
 - Recognize Best Practices
 - Pinpoint Areas for Improvement

National Highway Institute Training Course. Conducting Effective Program Reviews.



Scope and Methodology

- Review Existing Cases of Paver Segregation
- Inspect Pavers, MTD's, and Paver Hopper Inserts at Contractors & Dealerships
- Collect Current Anti-Segregation Part Documents
- Evaluate Existing Specs & Special Provisions
- Identify Best Practices & Recommend Changes




Scope and Methodology

- Review Existing Cases of Paver Segregation
- Inspect Pavers, MTD's, and Paver Hopper Inserts at Contractors & Dealerships
- Collect Current Anti-Segregation Part Documents
- Evaluate Existing Specs & Special Provisions
- Identify Best Practices & Recommend Changes




Core Testing





Core Testing





Core Locations

- District 2 US-30
- District 3 US-24
- District 4 I-74
- District 5 US-36
- District 6 IL-29
- District 9 US-51





Average Core Air Voids

Area	Air Voids (%)
Segregation	6.7
Non-Segregation	5.1



Average Core Asphalt Contents

Area	AB Content (%)
Segregation	5.2
Non-Segregation	5.4



Average Core Flexibility Index*

Area	I-FIT FI
Segregation	1.2
Non-Segregation	2.4


* Core testing was not available with D3 or D4 cores.



Paver Hopper Inserts

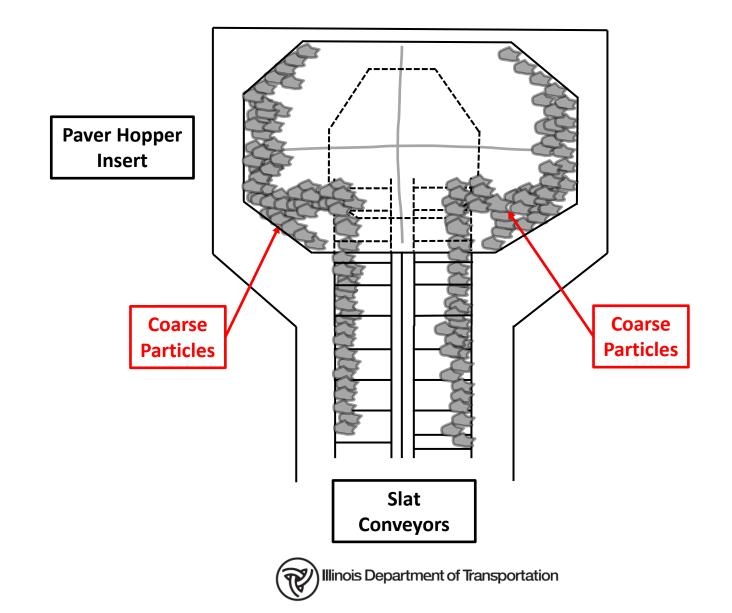


Conical Pile in Paver Hopper Insert





Coarse Particle Movement in Paver Hopper Insert



Best Practices

• Winter Paver Evaluations/Meetings

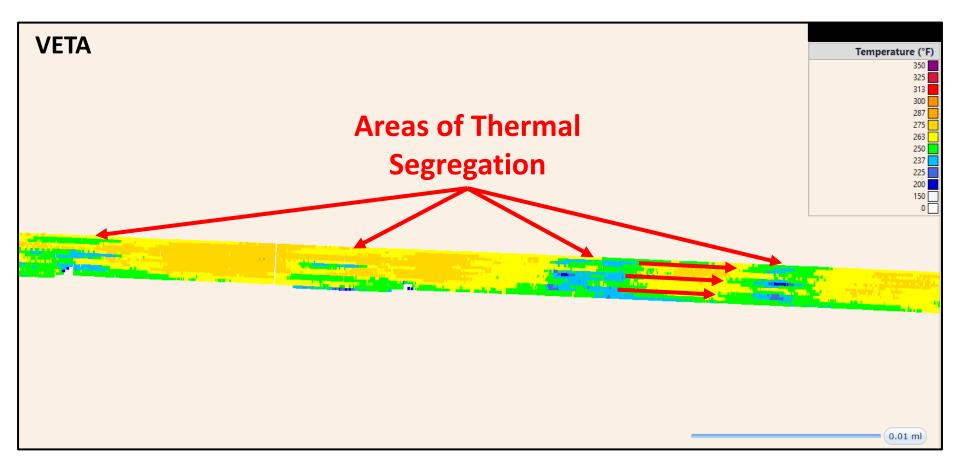
Equipment Suppliers/Contractors/Department

- Contractor Modifications
- Use of Thermal Measurement Technology

Paver Mounted or Handheld Thermal Cameras



Paver Mounted Thermal Camera Example





Areas for Future Improvement

- Communication & Verification of Components
 - Equipment Suppliers/Contractors/Department
- Electronic Record of Equipment Use

Daily Paving Records

Paver Segregation Distress Identification

- Automated Distress Survey Process



Thank You for Your Attention!

